INDIVIDUAL HEALTH INSURANCE PREMIUMS FOR 2018

TRACE BECHTER, HENRY HAN, JERRY HE, TIANXIANG YUAN

OUTLINE

Introduction

Preliminary
Data
Analysis

Adjustments and Trends

Final Premiums

INTRODUCTION

OBJECTIVE

Using base data from BruinCare insurance company, price individual health insurance premiums in three different regions for various age groups in the year 2018.

REGION NAMES

Region 1: Grizzly

Region 2: Gold

Region 3: Poppy

REGIONAL SHIFTS

• In 2018, Grizzly and Gold Regions will increase population size by 2% and 3%, respectively

Poppy will decrease population by 5%

• U.S. Care, a competitor with 35% of the market share, will partially shift out of Poppy and some of their members will move to BruinCare

ASSUMPTIONS

 U.S. Care's market share drops from 35% to 30% in Poppy Region

 BruinCare got a proportion of U.S. Care's members, increasing BruinCare's market share by 0.28%

 Increase in BruinCare members in the Poppy region of 2.3%

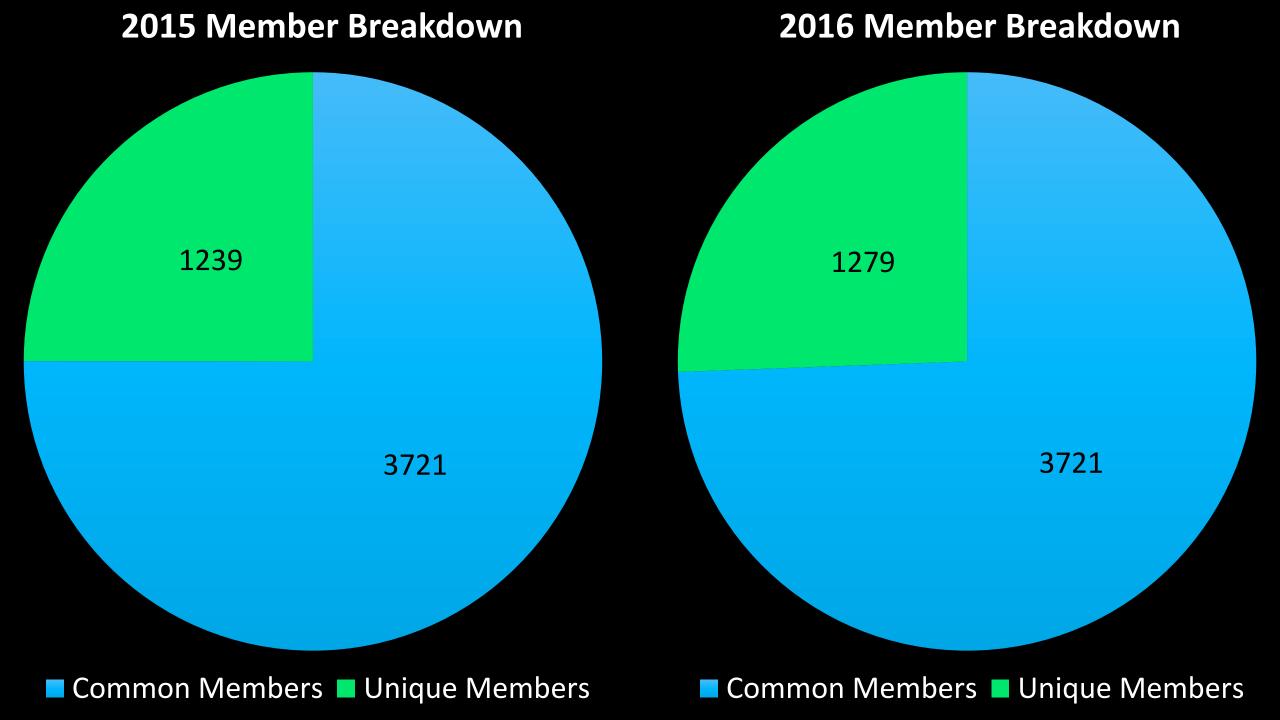
ASSUMPTIONS

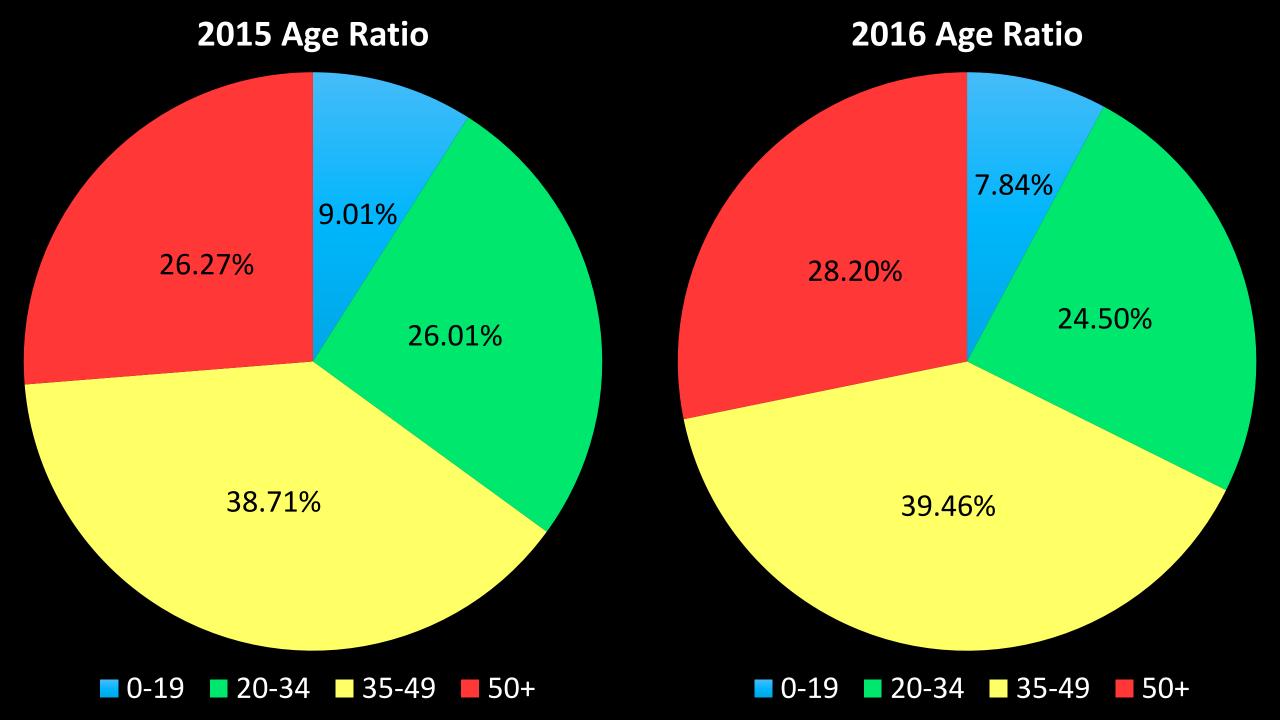
All of the claims are based on Medicare

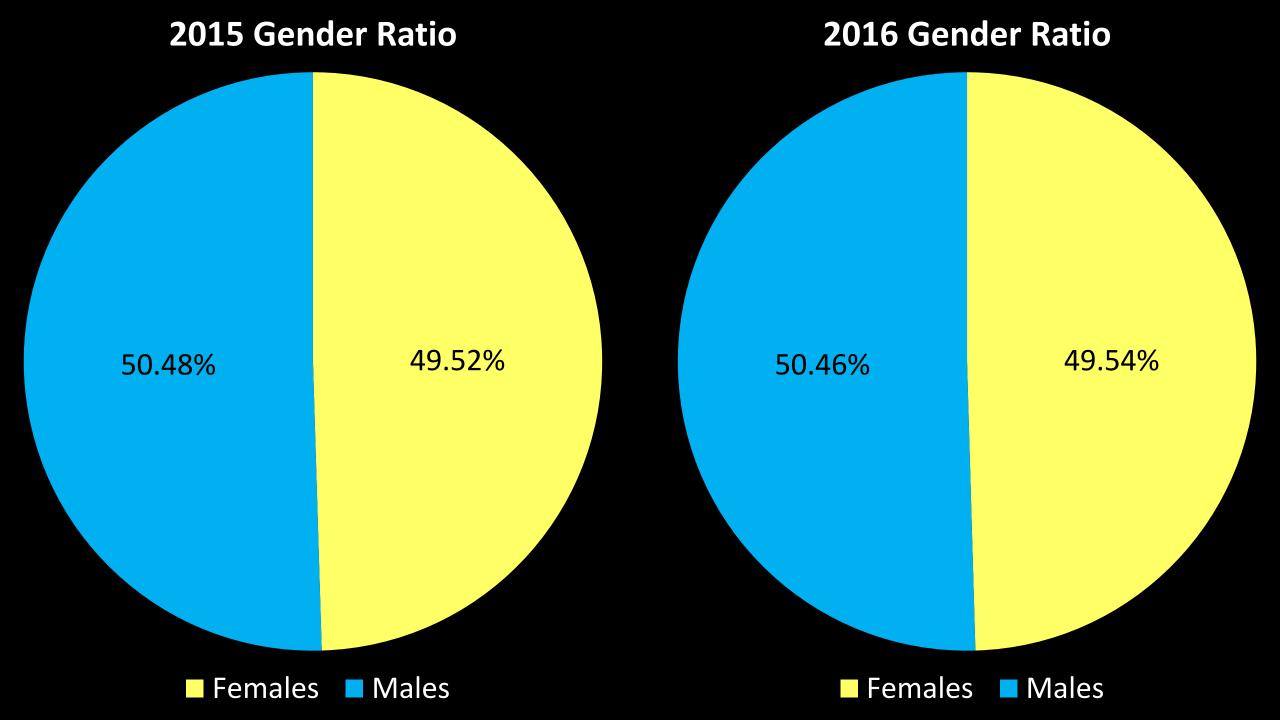
 Couldn't calculate lapse rate because we didn't know why certain members left

New members have the same age and gender distribution

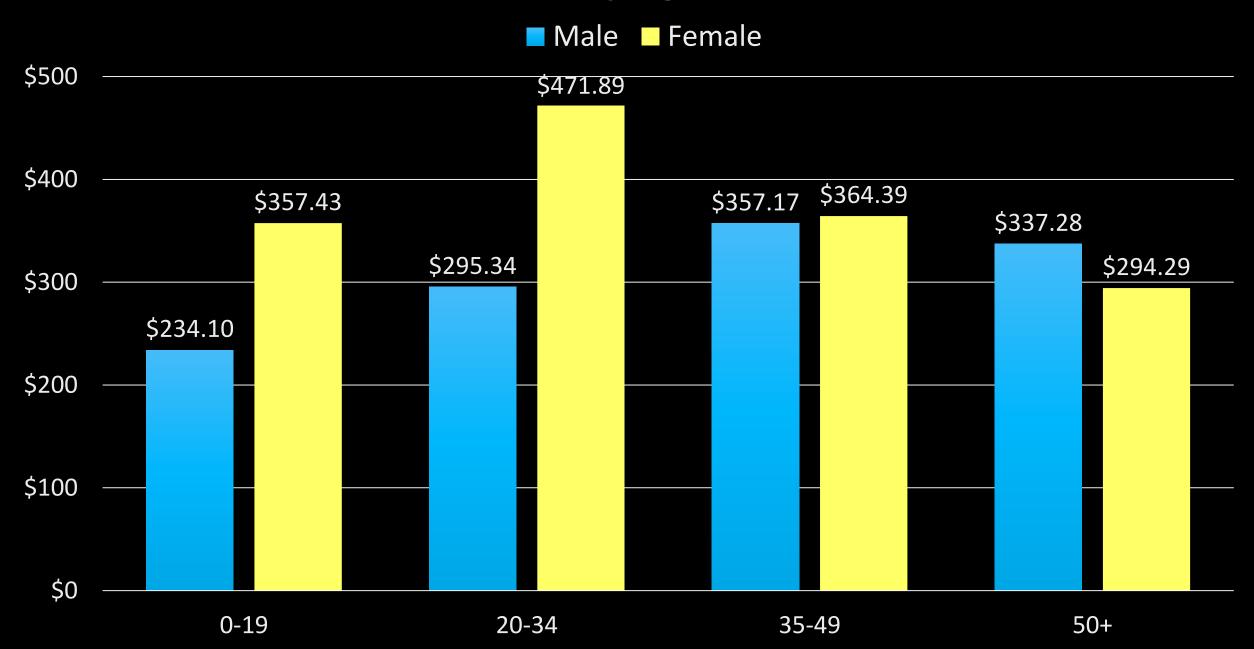
PRELIMINARY DATA ANALYSIS







Base PMPM by Age and Gender



PROJECTED BASE DATA

• 2016: 5,000 members, 49,869 member months

• 2018: 5,120 members, 51,066 member months

 Total Cost Per Member Per Month with projected members is \$348.66

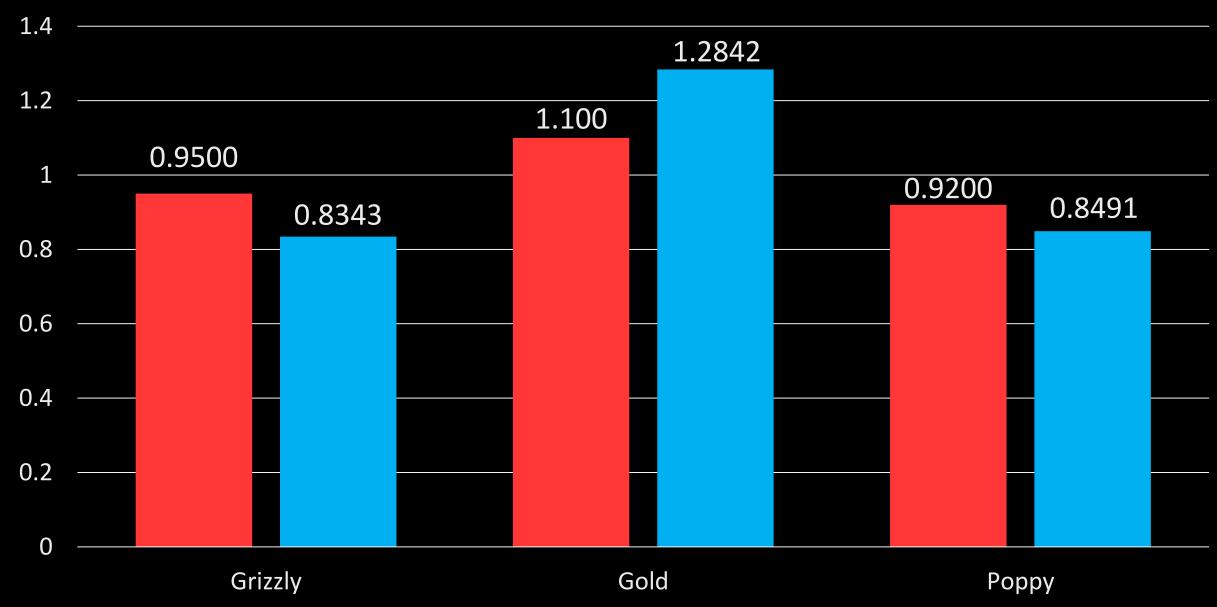
PROJECTED DATA

	Util/1000	Unit Cost	PMPM
HIP Total	492	\$2,696	\$110
HOP Total	2,314	\$449	\$87
Prof Total	12,327	\$88	\$90
Other Total	814	\$181	\$12
Rx	10,881	\$54	\$49
Total	26,828	\$156	\$348.66

ADJUSTMENTS AND TRENDS

Area Factors

2016 2018



CALIBRATIONS

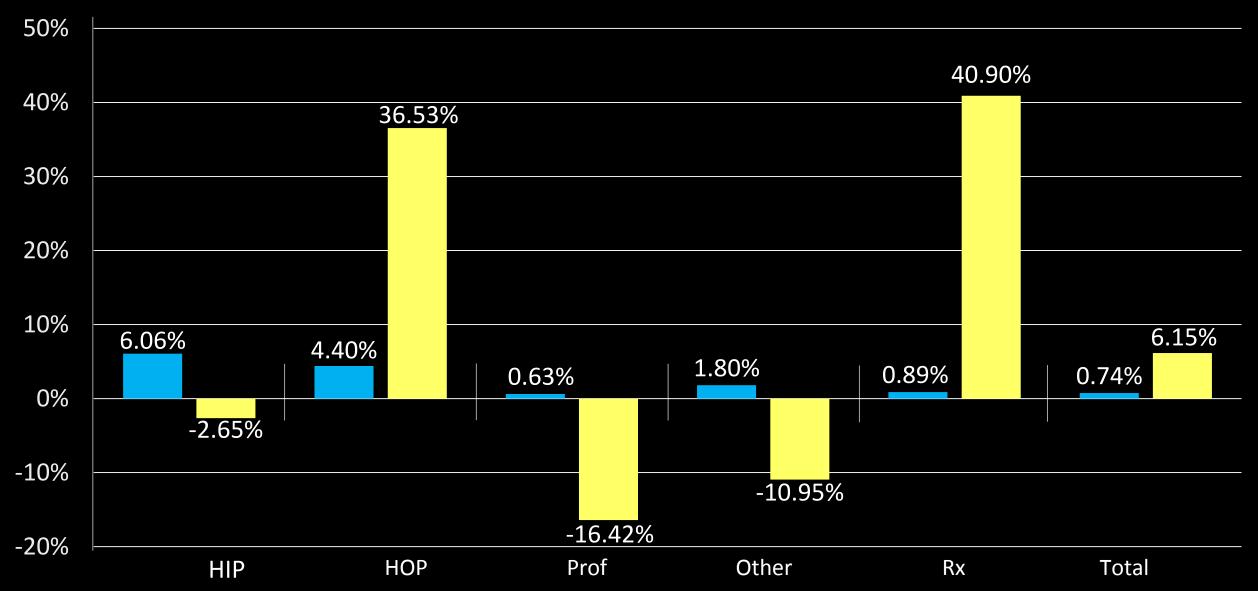
• Tobacco calibration: 1.0

• Area calibration: 1.0

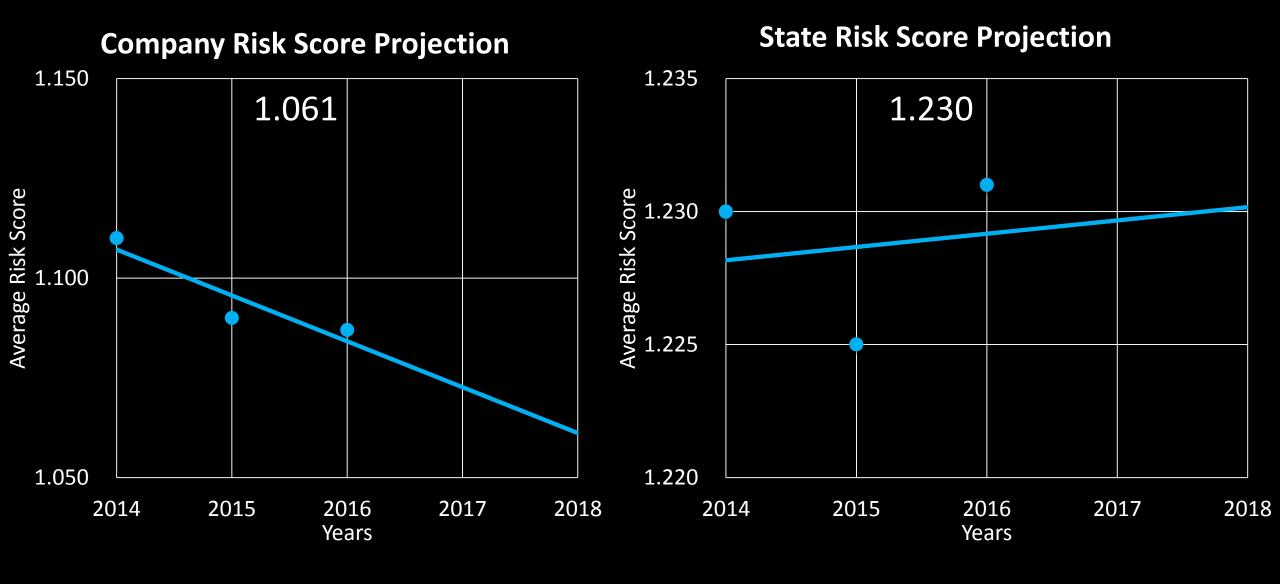
• Age calibration: **0.644**

Annual Claims Trend

■ Utilization ■ Unit Cost



RISK TRANSFER ADJUSTMENT

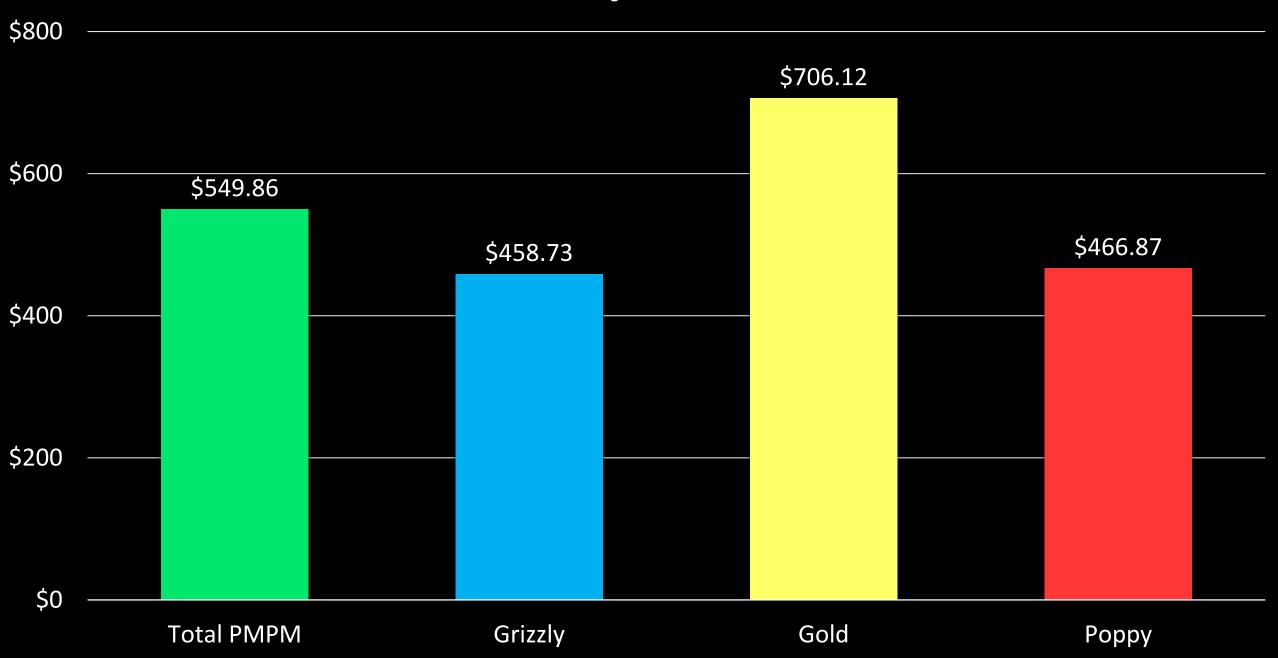


RISK TRANSFER ADJUSTMENT

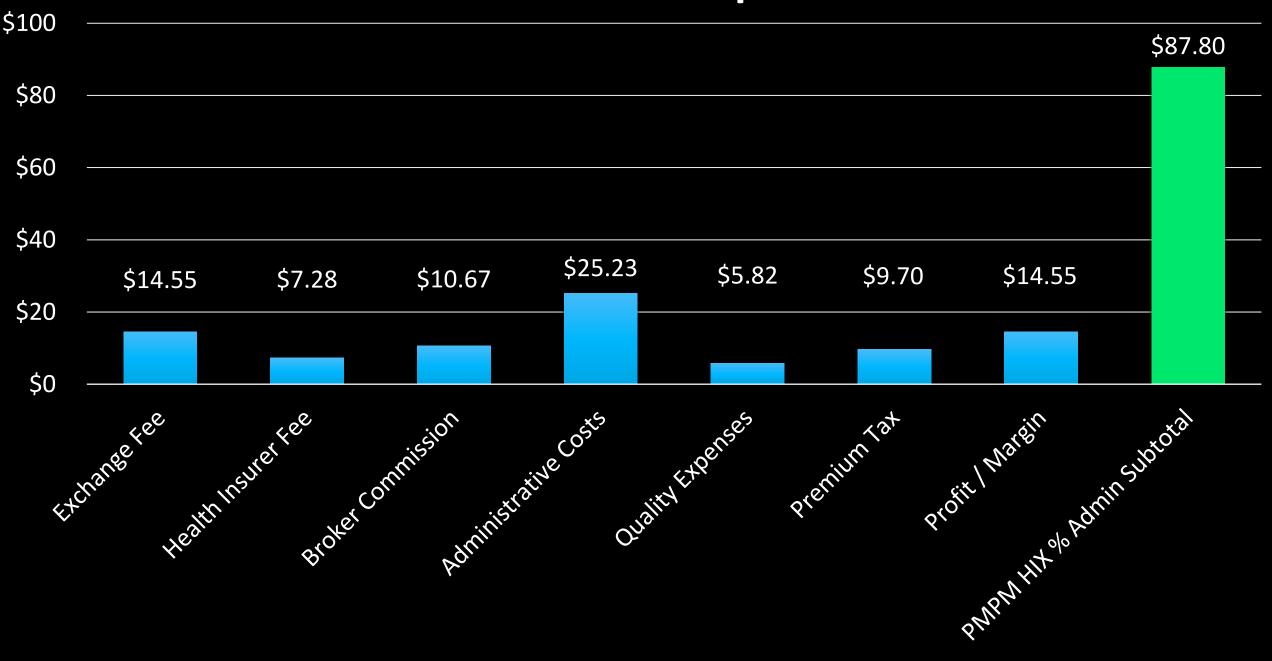


FINAL PREMIUMS

Network Adjustment PMPM



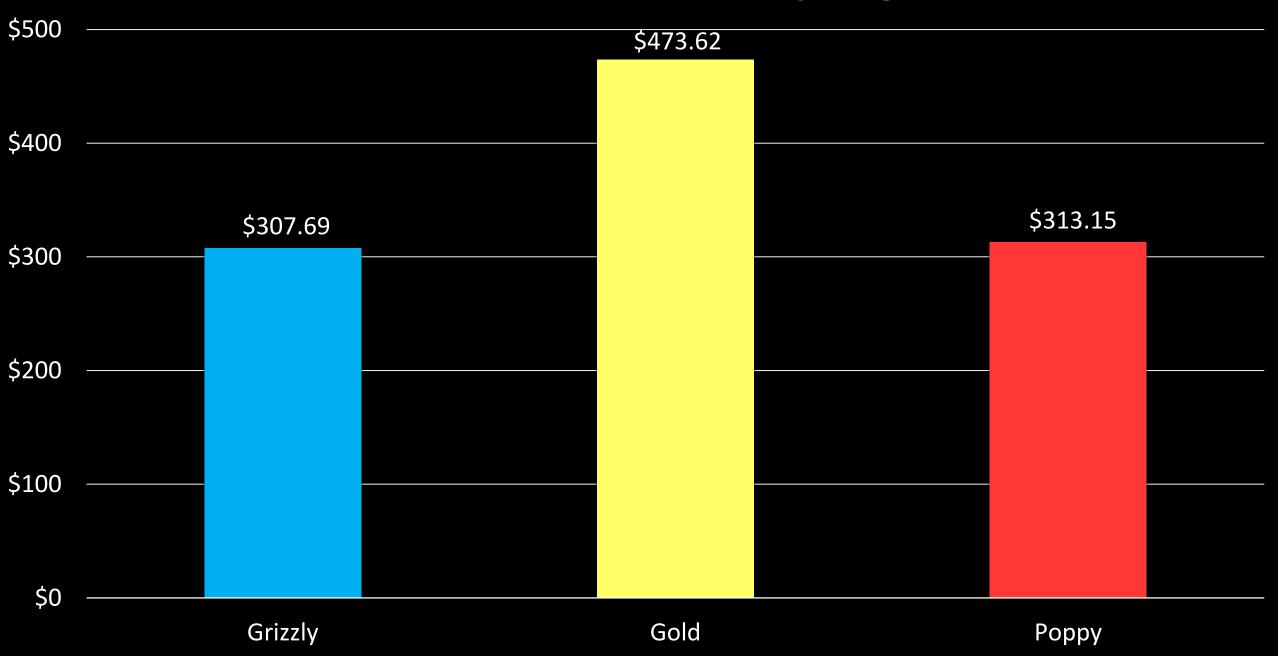
Administrative Expenses



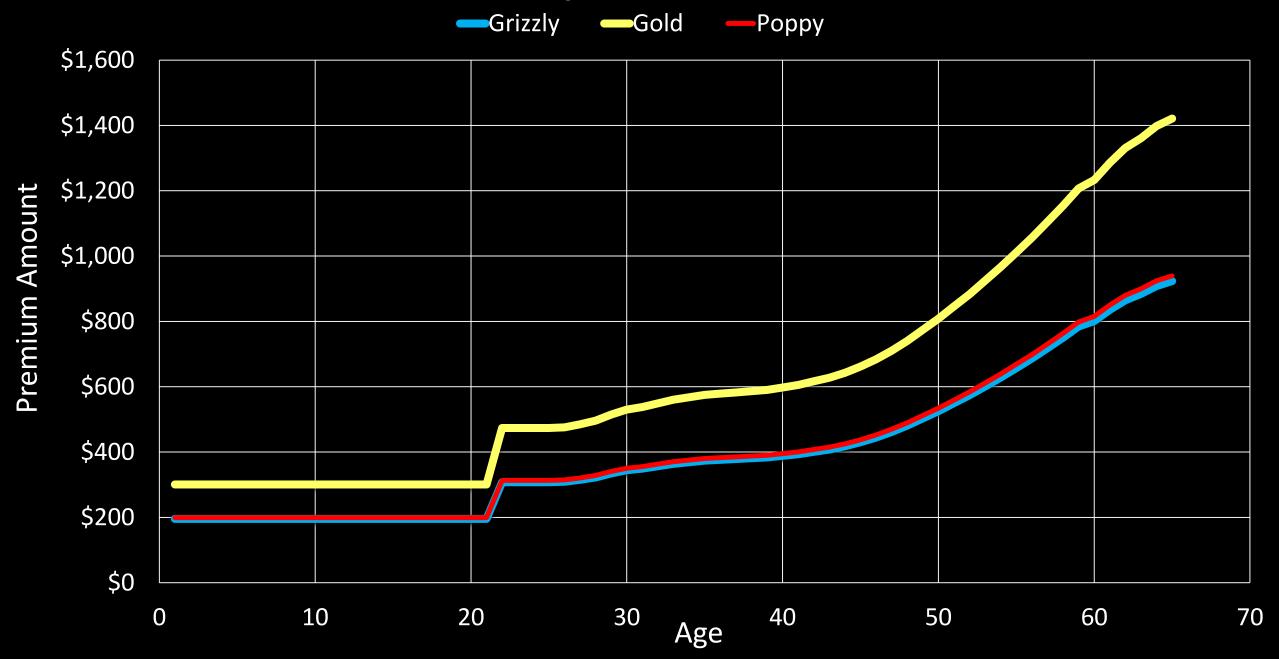
RATE DEVELOPMENT

Base Member Months	51,066
Expected Members	5,120
Base Claims PMPMs	\$549.86
Experience Allowed Cost	\$628.77
HIX Claims Allowed Base PMPM – EHB	\$693.09
Paid to Allowed Factor	0.7
HIX Paid Claims PMPM	\$485.17
Total Administrative Expenses	\$87.80
TOTAL PREMIUM	\$572.97

21 Year Old Premiums By Region



Consumer Adjusted Premium Rate



THANK YOU!

Projected Members	5,120
Base Member Months	51,066.00

Total w/ Proj Members

	Util/1000	UnitCost	PMPM
HIP Total	492	\$2,696.26	110
HOP Total	2,314	\$448.59	87
Prof Total	12,327	\$87.79	90
Other Total	814	\$181.16	12
Rx	10,881	\$54.29	49
Total	26,828	\$155.96	\$348.66

Proj HIX Base						
Benefit Category	Util / 1000	Unit Cost	PMPM	Revised PMPM	Network Factor	
Inpatient Hospital	492	2,696	110.46	210.68	1.907	
Outpatient Hospital	2,314	449	86.51	145.19	1.678	
Professional	12,327	88	90.18	132.48	1.469	
Other Medical	814	181	12.29	12.28	1.000	
Prescription Drug	10,881	54	49.22	49.21	1.000	
Total	26,828	156	348.66	549.86	1.577	

	Total	HIP	НОР	Prof	Other	Rx
Base Member Months	51,066					
Expected Members	5,120					
Base Claims PMPMs Base PMPMs w/ Expected	549.86	210.68	145.19	132.48	12.28	49.21
<u>Members</u>	<u>549.86</u>	210.68	<u>145.19</u>	<u>132.48</u>	<u>12.28</u>	<u>49.21</u>
Demographic/Age Adjustment	1.000	1.000	1.000	1.000	1.000	1.000
Utilization Trend	1.007	1.061	1.044	1.006	1.008	1.009
Unit Cost Trend	1.062	0.974	1.365	0.836	0.891	1.409
Experience Allowed Cost	628.77	224.59	294.99	93.72	9.90	99.45
Other HIX Claims Allowed Base	1.102	1.102	1.102	1.102	1.102	1.102
PMPM - EHB	693.09	247.57	325.17	103.31	10.91	109.62

Premium Assumptions

HIX Claims Allowed Base PMPM - EHB

Paid to Allowed Factor

HIX Paid Claims PMPM

693.09

0.7

\$485.17

% of Premium

Exchange Fee

Health Insurer Fee

Broker Commission

Administrative Costs

Quality Expenses

Premium Tax

Profit / Margin

PMPM HIX % Admin Subtotal

\$14.55

\$7.28

\$10.67

\$25.23

\$5.82

\$9.70

\$14.55

\$87.80

3.0%

1.5%

2.2%

5.2%

1.2%

2.0%

3.0%

18.1%

Total Premium

\$572.97

Selected Premiums

	Age 0-19	Age 30	Age 40	Age 50	Age 60	Age 64+
Grizzly	\$195.38	\$349.23	\$393.23	\$549.53	\$835.07	\$923.07
Gold	\$300.75	\$537.56	\$605.29	\$845.89	\$1285.42	\$1420.87
Poppy	\$198.85	\$355.42	\$400.20	\$559.28	\$849.88	\$939.44

	0-19	20-34	35-49	50+
Male	\$310.02	\$373.57	\$318.36	\$340.71
Female	\$291.78	\$260.16	\$424.32	\$269.61